# A DAY in the WOODS 2<sup>nd</sup> Friday Series 2018

# Agenda

Vinton Furnace State Forest Education and Demonstration Sub-Committee Glatfelter-Chillicothe, OH 10 AM to 1:30 PM- 1/5/18

Thanks to Eric and Glatfelter for being such a great host and for providing the meeting space and lunch.

## Finances and Budget Discussion Review of 2012 to 2017 programming

- Attendance by program
- Evaluation Results

## **Programming for 2018**

- Discuss program recommendations from attendees
- Decide on programs topics for 2018, identify program leaders and potential resource people.
- Slots to fill:
  - o May 11th
  - o June 8th
  - o July 13th
  - o August 9th
  - o September 14th
  - o October 12th
  - o November 9th-
- Bonus programs off site to co-market?

# Web Site update

- u.osu.edu/seohiowoods
- Usage Data
- Anything that you can do to increase usage would be helpful.
- Posting of events and other things of interest are encouraged.

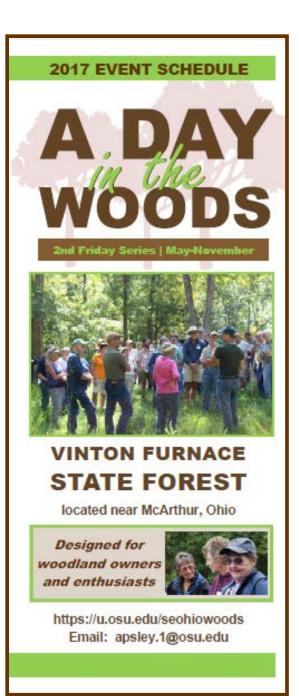
# List-Serve update and discussion

- New in 2017
- Thoughts

## **Demonstration Sites Updates and Discussion**

**Classroom Acoustics** 

**Other Items** 



Thanks to Dur Partners!

"A Day in the Woods" and "2<sup>nd</sup> Friday Series" programs are sponsored by the Education and Demonstration Subcommittee of the Vinton Furnace State Forest in cooperation with Ohio State University Extension with support from partners including:



COLLEGE OF FOOD, AGRICULTURAL, AND ENVIRONMENTAL SCIENCES

### OHIO STATE UNIVERSITY EXTENSION

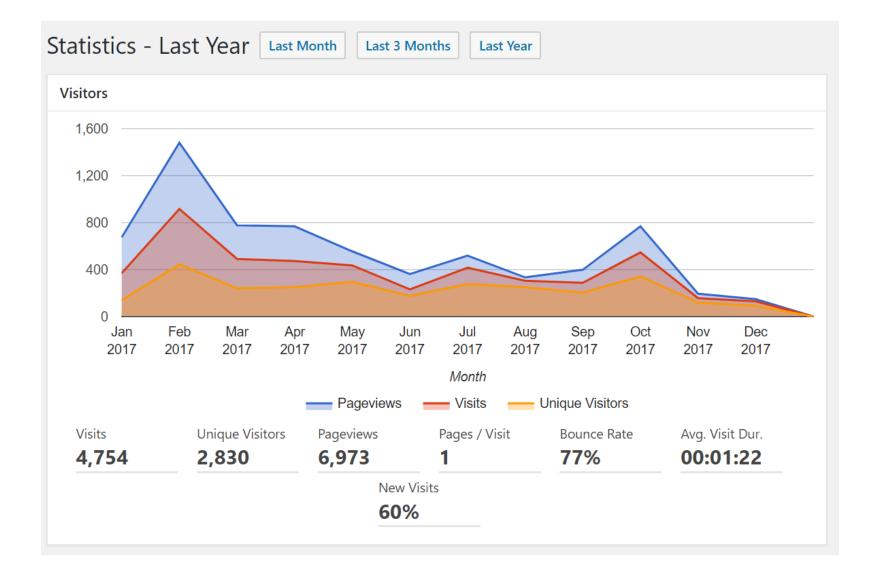


COLLEGE OF FOOD, AGRICULTURAL, AND ENVIRONMENTAL SCIENCES OHIO STATE UNIVERSITY EXTENSION









# 2017 Finances

Start-up Registration

Catering (Cindy)

Expenses\* Balance \$1,620.00 <u>\$2,850.00</u> \$4,470.00 - <u>\$3,068.00</u> \$1,401.50 <u>- \$1,406.17</u>

- \$4.67

\*\$46.17 (HDMI Cords)+ \$450.00 (Brochures)+ \$910.00 (Chairs)=\$1,406.17

### OHIO STATE UNIVERSITY EXTENSION

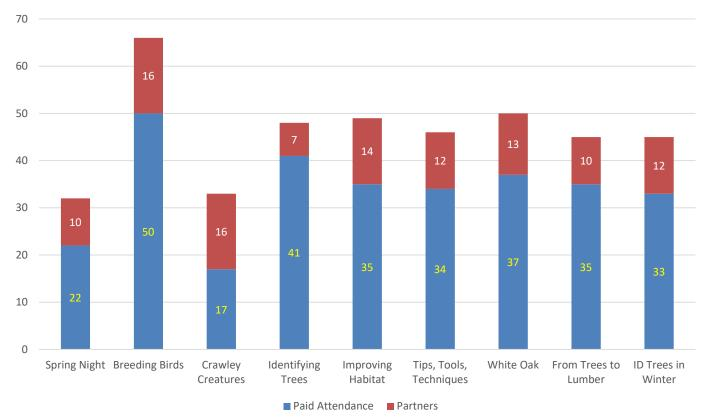


Year	Programs	Attendees	Acres Reported
2012	8	248	10,222
2013	8	264	8,084
2014	7	254	17,955
2015	8	385	16,858
2016	10	458	29,383
2017 *	9	414	16,798
TOTALS	50	2,023	99,300

\*Does not include

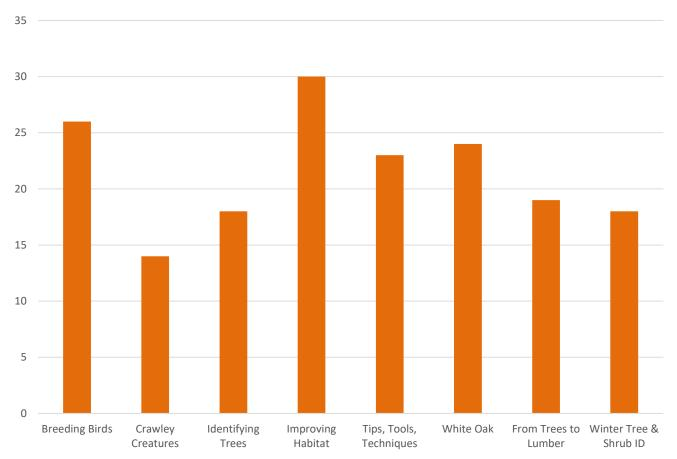
- Woodcock Evening program
- Spring Edibles with Rural Action in UPS Meigs

23 attendees35 attendees

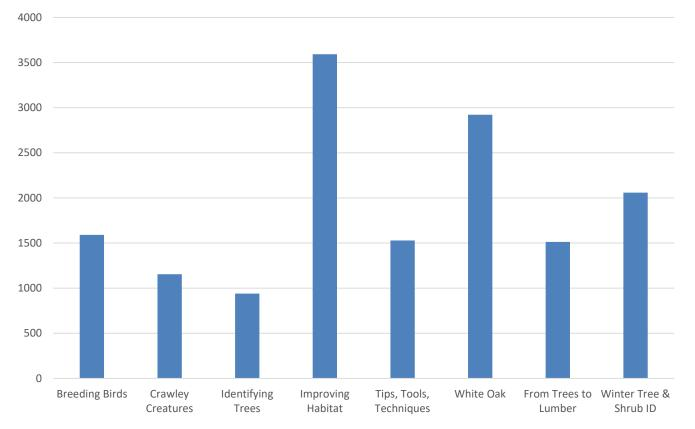


#### Attendance

\*Average total attendance for the year was 46.

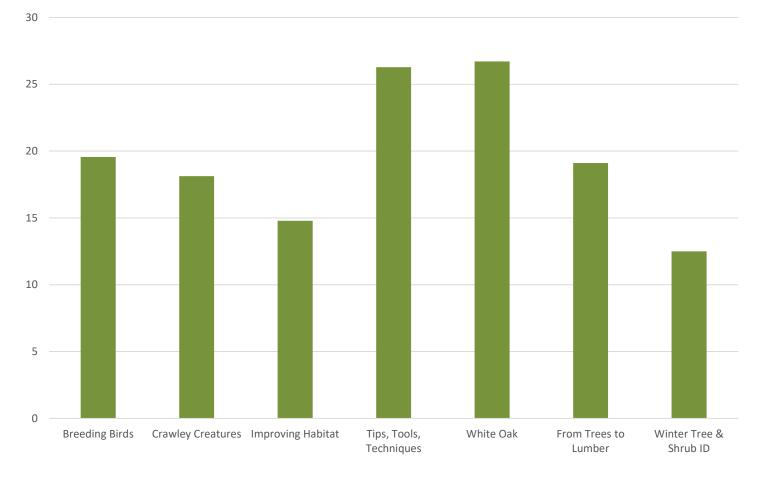


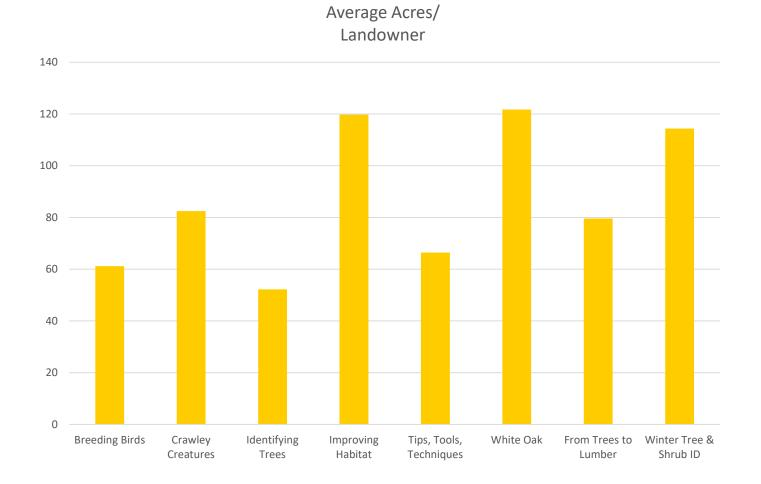
#### # of Landowners



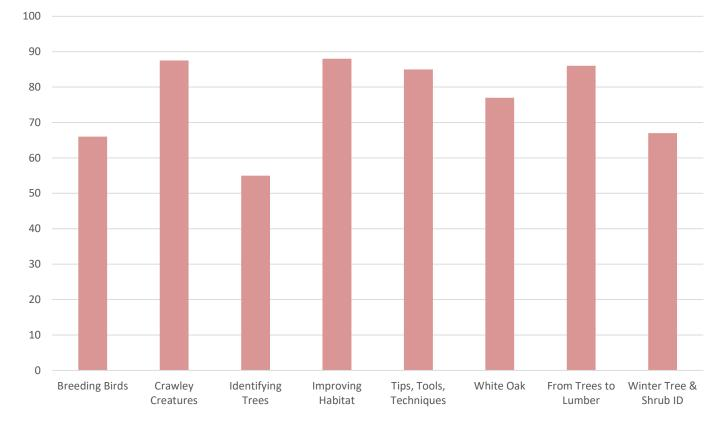
### Total Acreage/Landowner

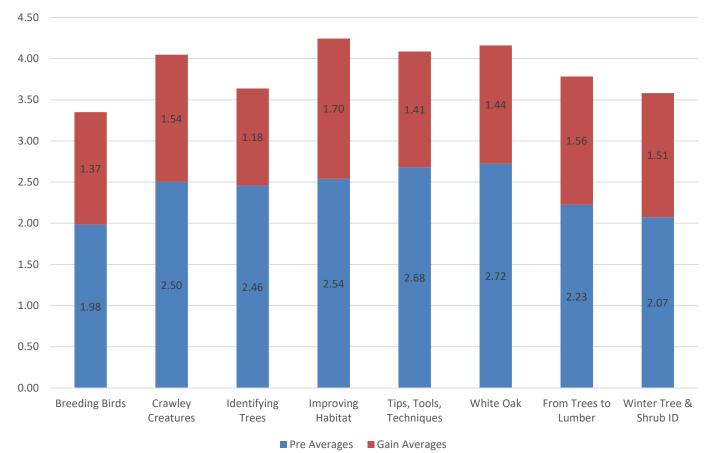
### Ownership Tenure in Years (Average)





# % of Participants who Own Woodlands





### Level of Knowledge Attained

Level of Satisfaction

