

POSTER AND PERFORMANCE SHOWCASE

General Attendee Information Guide.



MAY 17, 2024

TABLE OF CONTENTS

- 03 Schedule of Events
- 04 Arts Performances
- **05** Location Logistics
- 06 Bren Events Center General Attendee Entrance
- **07** Driving Directions to the Mesa Parking Structure
- 08 2024 Symposium Program
- 09 Corporate Tabling
- **10** Contest for UCI Students



POSTER AND PERFORMANCE SHOWCASE

Make the most of your day with us! Stay and enjoy engaging poster presentations, mesmerizing arts performances, corporate tabling and an awards ceremony honoring excellence. Experience everything the day has to offer!

10:15AM	DOORS OPEN FOR GENERAL ATTENDEES
10:30AM - 12:00PM	POSTER SESSION A CORPORATE TABLING
12:00PM - 1:30PM	LUNCH (AVAILABLE FOR PURCHASE FOR ATTENDEES)
12:15PM - 1:15PM	ARTS PERFORMANCES
1:15PM - 1:30PM	WELCOME MESSAGE FROM UCI PROVOST AND EXECUTIVE VICE CHANCELLOR HAL STERN
1:30PM - 3:00PM	POSTER SESSION B CORPORATE TABLING
3:15PM - 4:00PM	ARTS PERFORMANCES
4:00PM - 4:45PM	AWARDS CEREMONY
	L P

03

ARTS PERFORMANCES

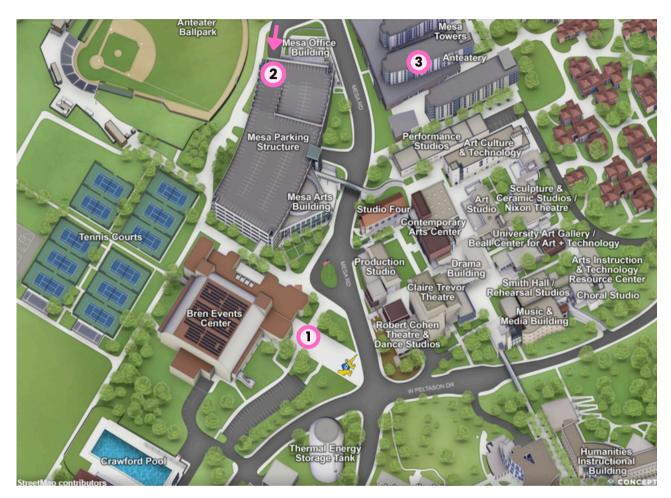
Two arts performance showcases will feature a wide variety of student performances.

Art Performance Session A 12:15 to 1:15 pm Art Performance Session B 3:15 to 4:00 pm



LOCATION LOGISTICS

Unsure where exactly to go for the Poster and Performance Showcase? Look below!



🕦 Bren Events Center General Attendee Entrance

2

3

- Mesa Parking Structure (pay at Kiosk or by Space)
 - Parking is available in the Mesa Parking Structure (MPS), which is located on Mesa Drive next to the Bren Events Center & Athletics Complex. Please use the following address to get to the Mesa Parking Structure: **4002 Mesa Road, Irvine, CA 92617**.
 - A **valid parking permit** is required at all times when parking on campus. Visitors may purchase a permit at any information kiosk, dispenser, or through UCI's ParkbyPlate signage located in select parking areas.

Lunch is available for purchase at The Anteatery.

• Note: Limited items will also be available for purchase at the concessions inside the Bren Events Center. 05

DRIVING DIRECTIONS TO THE MESA PARKING STRUCTURE

405 Freeway

From the north:

- Exit at Jamboree Road
- Right on Jamboree Road
- Left on Campus Drive
- Right on University
- Left on Mesa Road into UCI
- Make the first right into the Mesa Parking Structure.

From the south:

- Exit at Culver Drive
- Right on Culver Drive
- Right on University
- Pass Campus, next signal is Mesa Road
- Left on Mesa Road into UCI
- Make the first right into the Mesa Parking Structure.

55 Freeway

From the north:

- Take 405 south
- Exit at Jamboree Road
- Right on Jamboree Road
- Left on Campus Drive
- Right on University Drive
- Left on Mesa Road into UCI
- Make your first right into the Mesa Parking Structure.

From the south:

- Take 405 south
- Exit at Jamboree Road
- Right on Jamboree Road
- Left on Campus Drive
- Right on University Drive
- Left on Mesa Road into UCI
- Make your first right into the Mesa Parking Structure.

5 Freeway

From the north:

- Take 5 south to 55 south to 405 south
- Exit at Jamboree Road Right on Jamboree Road
- Left on Campus Drive
- Right on University
- Left on Mesa Road into UCI
- Make the first right into the Mesa Parking Structure.

From the south:

- Take 5 north to 405 north
- Exit at Culver Drive
- Left on Culver Drive
- Right on University
- Pass Campus, next signal is Mesa Road
- Left on Mesa Road into UCI
- Make the first right into the Mesa Parking Structure.

73 Freeway / Tollway

From the north:

- Exit at University Drive
- Left on University Drive
- Right on Mesa Road into UCI
- Make the first right into the Mesa Parking Structure.

From the south:

- Exit at Bison
- Right on Bison
- Left on West Peltason
- Right at first stop sign (continues as West Peltason)
- Left on Mesa Road
- First left after the stop sign into the Mesa Parking Structure.

07

BREN EVENTS CENTER GENERAL ATTENDEE ENTRANCE

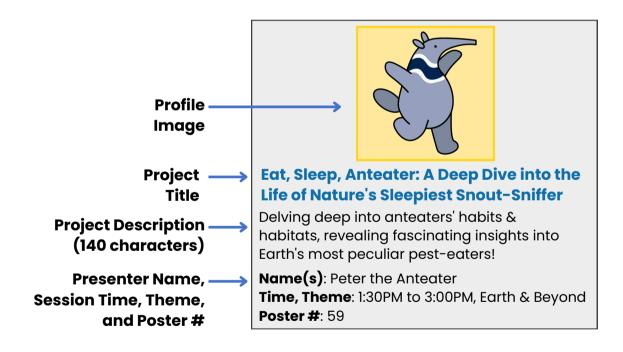
06

This is what the entrance looks like!



2024 SYMPOSIUM PROGRAM

Looking for a specific student presenter, theme, or project title? Use our UROP Hub where you can find our student presenter's profiles! You can click their tile to see more information, including mentor(s), presentation abstract, digital poster, etc.



<u>Click here to visit the</u> 2024 Symposium Program or scan the QR Code



CORPORATE TABLING

What is corporate tabling?

Corporate tabling at the Poster and Performance showcase refers to the practice where various corporations set up information tables at the poster sessions. This is open to both presenters and attendees. The purpose of corporate tabling at Symposium is to provide corporations with the opportunity to interact and network with attendees and student presenters.


Why should I interact with representatives at corporate tables?

Networking offers the chance to establish connections and potentially secure future jobs and internships! Keep in mind that some of these corporations may be actively recruiting for their company, so it's essential to be prepared in case they approach you while you're presenting or you visit their table to learn more about their opportunities.

How do I prepare?

- Dress your best! Business casual attire is recommended.
- Bring copies of your resume or CV to provide to recruiters if requested.
- Research participating corporations in advance to familiarize yourself with their interests (corporate names will be listed on our website soon).
- Create an <u>elevator pitch</u> and practice it with these <u>tips</u> <u>and tricks</u> from the UCI Division of Career Pathways.

Thank you to our corporate sponsors for making this event possible!



For Current UCI Students (Non-Presenters)

